# BornAgain

# Form Factor Catalog

Software version 1.17

This document last updated June 15, 2020

Céline Durniak, Marina Ganeva, Gennady Pospelov, Walter Van Herck, Joachim Wuttke

Scientific Computing Group Jülich Centre for Neutron Science at Heinz Maier-Leibnitz Zentrum Garching Forschungszentrum Jülich GmbH

Homepage: http://www.bornagainproject.org

Copyright: Forschungszentrum Jülich GmbH 2013–2020

Licenses: Software: GNU General Public License version 3 or higher

Documentation: Creative Commons CC-BY-SA

Authors: Céline Durniak, Marina Ganeva, Gennady Pospelov, Walter Van

Herck, Joachim Wuttke

Scientific Computing Group

at Heinz Maier-Leibnitz Zentrum (MLZ) Garching

Disclaimer: Software and documentation are work in progress.

We cannot guarantee correctness and accuracy.

If in doubt, contact us for assistance or scientific collaboration.

Funding: This project has received funding from the European Union's

Horizon 2020 research and innovation programme under grant

agreement No 654000.

## Contents

Pı	eface		4						
		ut BornAgain							
	Cita	tion	. 4						
1	Intr	Introduction 5							
<b>2</b>	Hard particles								
	2.1	AnisoPyramid (rectangle-based)	10						
	2.2	Box (cuboid)	12						
	2.3	CantellatedCube	14						
	2.4	Cone (circular)	15						
	2.5	Cone6 (hexagonal)	17						
	2.6	Cuboctahedron	19						
	2.7	Cylinder	21						
	2.8	Dodecahedron	23						
	2.9	Dot	25						
	2.10	EllipsoidalCylinder	26						
	2.11	FullSphere	28						
	2.12	FullSpheroid	31						
	2.13	HemiEllipsoid	33						
	2.14	Icosahedron	35						
	2.15	Prism3 (triangular)	37						
		Prism6 (hexagonal)	39						
	2.17	Pyramid (square-based)	41						
	2.18	Tetrahedron	43						
		TruncatedCube	45						
	2.20	TruncatedSphere	47						
	2.21	TruncatedSpheroid	49						
3	Rip	ples	51						
	3.1	Bar (elongated box)	52						
	3.2	Ripple1 (sinusoidal)	53						
	3.3	Ripple2 (saw-tooth)	55						
$\mathbf{R}$	efere	nces	57						
In	dex		<b>58</b>						

## **Preface**

#### About BornAgain

BornAgain is a software package to simulate and fit reflectometry, off-specular scattering, and grazing-incidence small-angle scattering (GISAS) of X-rays and neutrons. It provides a generic framework for modeling multilayer samples with smooth or rough interfaces and with various types of embedded nanoparticles. The name, BornAgain, alludes to the central role of the distorted-wave Born approximation (DWBA) in the physical description of the scattering process.

BornAgain is maintained by the Scientific Computing Group of the Jülich Centre for Neutron Science (JCNS) at Heinz Maier-Leibnitz Zentrum (MLZ) Garching, Germany. It free and open source software. The source code is released under the GNU General Public License (GPL, version 3 or higher), the documentation under the Creative Commons license CC-BY-SA.

#### Citation

The canonical reference for BornAgain is the journal article

Gennady Pospelov, Walter Van Herck, Jan Burle, Juan M. Carmona Loaiza, Céline Durniak, Jonathan M. Fisher, Marina Ganeva, Dmitry Yurov and Joachim Wuttke:

BornAgain: software for simulating and fitting grazing-incidence small-angle scattering

```
J. Appl. Cryst. 53, 262–276 (2020)
```

Use of the software should additionally be documented by citing a specific version thereof

```
BornAgain — Software for simulating and fitting X-ray and neutron small-angle scattering at grazing incidence, version (version) ((release date)), http://www.bornagainproject.org
```

Citation of the present document is only necessary when referring to specific information about form factors.

## 1 Introduction

BornAgain comes with a comprehensive collection of hard-coded shape transforms for standard particle geometries like spheres, cylinders, prisms, pyramids or ripples. This collection is documented in the following. For each shape, the real-space geometry is shown in orthogonal projections, the parameters of the BornAgain method are defined, an analytical expression for the form factor is given, and exemplary results for  $|F(\mathbf{q})|^2$  versus  $\alpha_f$ ,  $\phi_f$  are shown for small-angle scattering conditions ( $\alpha_i = \phi_i = 0$ ).

The computation of  $F(\mathbf{q})$  is based on shapes  $S(\mathbf{r})$  given in Cartesian coordinates, as defined in the orthogonal projections. Typically, the vertical (z) direction is chosen along a symmetry axis of the particle. The origin is always at the center of the bottom side of the particle. Different parametrization or a different choice of the origin cause our analytic form factors to trivially deviate from expressions given in the IsGISAXS manual [1, Sec. 2.3] or in the literature [2, Appendix].

We made sure that all expressions also hold for complex scattering vectors  $\mathbf{q}$ , used to describe in order to take any material absorption into account. In standard reflectometry geometry, with reference surface normal to  $\hat{\mathbf{z}}$ , only the vertical components of  $\mathbf{k}_i$  and  $\mathbf{k}_f$  can have imaginary parts. However, for tilted particles  $F(\tilde{\mathbf{q}})$  needs to be computed with a rotated scattering vector  $\tilde{\mathbf{q}}$  that may be complex in all three components. Therefore BornAgain allows all three components of  $\mathbf{q}$  to be complex.

In the following, information about the implemented geometries is given in standardized form. Analytical expressions are given for the form factor  $F(\mathbf{q})$ , for the volume V = F(0), and for the maximum horizontal section S (the area of the particle as seen from above). Mathematical notation in the form factor expressions includes the cardinal sine functions  $\sin(z) := \sin(z)/z$  and the Bessel function of first kind and first order  $J_1(z)$  [3, Ch. 9]. If results contain an integral, then no analytical form was found, and the integral is evaluated by numeric quadrature. For polyhedral figures, except a few simple ones like the rectangular box, we use a generic form factor computation, parametrized by the vertices of the figure, that is described in full detail in a mathematical paper [4].

Almost all analytical expressions for  $F(\mathbf{q})$  contain removable singularities for certain values of  $\mathbf{q}$ . Our implementation uses proper analytic continuations at these singularities, though this is not explicitly denoted in the following formula collection. Furthermore, series expansions are used to ensure numeric accuracies in the neighborhood of the singularities. For polyhedra, see Ref. [4] for a meticulous discussion.

Geometrical objects can be parametrized in different ways. Concerns about user experience and about code readability sometimes lead to different choices. For the

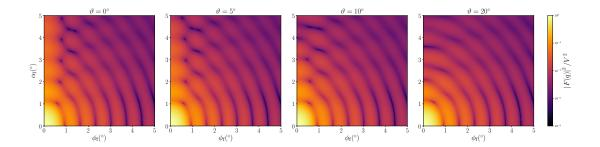


Figure 1.1: Normalized intensity  $I(\alpha_f, \phi_f)$  for small-angle scattering by a truncated sphere with R = 4.2 nm and H = 6.1 nm, for four different tilt angles  $\vartheta$  (rotation around the y axis). Since I possess the standard symmetry (1.2), data are only shown for first quadrant  $0^{\circ} \leq \phi_f, \alpha_f \leq 5^{\circ}$ .

BornAgain user interfaces (GUI and API) we have chosen the most standard parameters, as used in elementary geometry, like length, height, radius, even if this is at variance from the IsGISAXS precedent. Where our parametrization made analytic expressions too tedious, we use alternate internal parameters to alleviate the formulæ.

Examplary form factors are numerically computed in Born approximation. All simulations scripts can be found in the BornAgain sources in directory Doc/FFCatalog/fig/ff2. The particles are assigned a refractive index of  $n=10^{-5}$ . Parameters are chosen such that the particle volume V is about 250 nm<sup>3</sup> (within  $\pm 5$  %); except ripples, which are chosen with a vertical section V/L of 40 nm<sup>2</sup> and a length of 25 nm. The incident wavelength is 1 Å. The incident beam is always in x direction, hence  $\alpha_i = \phi_i = 0$ . Simulated detector images are normalized to the maximum scattering intensity at F(0) = V,

$$I(\alpha_{\rm f}, \phi_{\rm f}) := |F(q(\alpha_{\rm f}, \phi_{\rm f}))|^2 / V^2. \tag{1.1}$$

All plots have the same logarithmic color scale, extending over eight decades from  $10^{-8}$  to 1. Plot ranges in  $\alpha_f$  and  $\phi_f$  are also standardized as far as reasonably possible. For some geometries, the simulated detector image has some symmetry, namely horizontal or/and vertical mirror planes:

$$I(\alpha_f, \phi_f) = I(\alpha_f, -\phi_f) = I(-\alpha_f, -\phi_f) = I(\alpha_f, -\phi_f). \tag{1.2}$$

In these cases, we tend to restrict plots of I to the quadrant  $\alpha_f \geq 0$ ,  $\phi_f \geq 0$ . However, it requires some experience to fully appreciate the information content of these plots. For a demonstration of this, try to grasp the main features of Fig. 1.1. Then compare with Fig. 1.2.

Finally, one warning: For large particles (typically of order 1000 nm), the form factor oscillates rapidly within one detector bin so that analytical calculations (performed for the bin center) may give a completely wrong intensity pattern. Several ways to work around this problem are proposed in Sect. 5.3 of our reference paper [5].

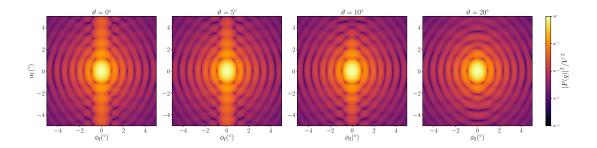


Figure 1.2: Same data as in Fig. 1.1, but now shown for all four quadrants ( $-5^{\circ} \le \phi_f, \alpha_f \le 5^{\circ}$ ). The vertical interference pattern, which gradually disappears with increasing tilt angle, is much more salient in this plot than in the preceding one-quadrant representation.

## 2 Hard particles

The following tables summarize the implemented particle geometries, roughly ordered by decreasing symmetry. Afterwards, the detailed documentation is in alphabetical order.

Shape	Name	Symmetry	Parameters	Reference
•	Dot	$R_3$	$R_{ m scat}$	Page 25
	FullSphere	$R_3$	R	Page 28
	FullSpheroid	$\mathrm{D}_{\infty\mathrm{h}}$	R, H	Page 31
	Cylinder	$\mathrm{D}_{\infty\mathrm{h}}$	R,H	Page 21
	TruncatedSphere	$\mathrm{C}_{\infty\mathrm{v}}$	R,H	Page 47
	TruncatedSpheroid	$\mathrm{C}_{\infty\mathrm{v}}$	$R,H,f_p$	Page 49
	Cone	$C_{\infty v}$	$R,H,\alpha$	Page 15
	Icosahedron	${ m I_h}$	L	Page 35
	Dodecahedron	${ m I_h}$	L	Page 23
	TruncatedCube	$\mathrm{O_{h}}$	L,t	Page 45
	CantellatedCube	$O_h$	L,t	Page 14

Prism6	$\mathrm{D}_{6\mathrm{h}}$	R,H	Page 39
Cone6	$\mathrm{C}_{6\mathrm{v}}$	$R,H,\alpha$	Page 17
Pyramid	$\mathrm{C_{4v}}$	$L,H,\alpha$	Page 41
Cuboctahedron	$\mathrm{C}_{4\mathrm{v}}$	$L,H,r_H,\alpha$	Page 19
Prism3	$\mathrm{D}_{3\mathrm{h}}$	L,H	Page 37
Tetrahedron	$\mathrm{C}_{3\mathrm{v}}$	$L,H,\alpha$	Page 43
EllipsoidalCylinder	$D_{2h}$	$R_a, R_b, H$	Page 26
Box	$D_{2h}$	L,W,H	Page 12
HemiEllipsoid	$C_{2v}$	$R_a, R_b, H$	Page 33
AnisoPyramid	$C_{2v}$	$L,W,H,\alpha$	Page 10

## 2.1 AnisoPyramid (rectangle-based)

#### Real-space geometry

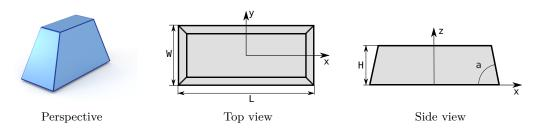


Figure 2.1: A truncated pyramid with a rectangular base.

#### Syntax and parameters

FormFactorAnisoPyramid(double length, double width, double height, double alpha)

with the parameters

- length of the base, L,
- width of the base, W,
- height, H
- alpha, angle between the base and a side face,  $\alpha$ .

They must fulfill

$$H \le \frac{\tan \alpha}{2} \min (L, W).$$

#### Form factor, volume, horizontal section

F: computed using the generic polyhedron form factor [4],

$$V = H \Big[ LW - \frac{(L+W)H}{\tan\alpha} + \frac{4}{3} \frac{H^2}{\tan^2\alpha} \Big].$$

$$S = LW$$
.

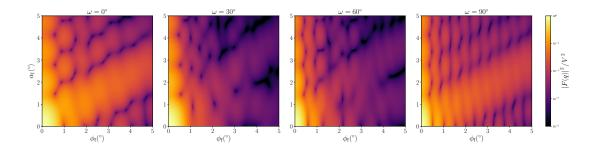


Figure 2.2: Normalized intensity  $|F|^2/V^2$ , computed with L=13 nm, W=8 nm, H=4.2 nm, and  $\alpha=60^{\circ}$ , for four different angles  $\omega$  of rotation around the z axis.

#### History

Agrees with the *In-plane anisotropic pyramid* form factor of IsGISAXS [1, Eq. 2.40] [2, Eq. 217], except for different parametrization. This is not the anisotropic pyramid of FitGISAXS, which is a true pyramid with an off-center apex [6].

Formfactors  $F(\mathbf{q})$  have been checked against the different computation of IsGISAXS, and were found to fully agree.

- Box (Sec. 2.2) if  $\alpha = 0$ ,
- Pyramid (Sec. 2.17) if L = W.

## 2.2 Box (cuboid)

#### Real-space geometry

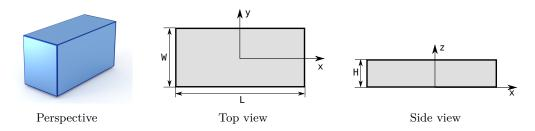


Figure 2.3: A rectangular cuboid.

#### Syntax and parameters

FormFactorBox(double length, double width, double height)

with the parameters

- length of the base, L,
- width of the base, W,
- height, H.

#### Form factor, volume, horizontal section

$$F = LWH \exp\left(iq_z \frac{H}{2}\right) \operatorname{sinc}\left(q_x \frac{L}{2}\right) \operatorname{sinc}\left(q_y \frac{W}{2}\right) \operatorname{sinc}\left(q_z \frac{H}{2}\right),$$

$$V = LWH,$$

$$S = LW.$$

#### Examples

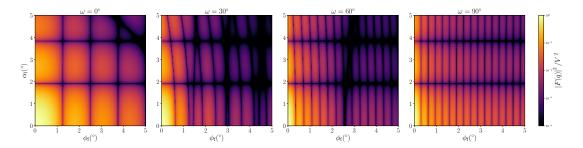


Figure 2.4: Normalized intensity  $|F|^2/V^2$ , computed with L=18 nm, W=4.6 nm, and H=3 nm, for four different angles  $\omega$  of rotation around the z axis.

#### History

Agrees with Box form factor of IsGISAXS [1, Eq. 2.38] [2, Eq. 214], except for factors 1/2 in the definitions of parameters L, W, H.

- AnisoPyramid (Sec. 2.1) or Pyramid (Sec. 2.17) if sides are not vertical,
- TruncatedCube (Sec. 2.19) if L = W = H and corners are facetted,
- CantellatedCube (Sec. 2.3) if L=W=H and corners and edges are facetted,
- Sect. 3.1 if elongated in one horizontal direction.

#### 2.3 CantellatedCube

#### Real-space geometry

A cube with truncated edges and vertices as in Fig 7 of Croset 2017 [7]. Can also be obtained by cantellating an octahedron.

#### Syntax and parameters

FormFactorCantellatedCube(double length, double removed\_length)

with the parameters

- length of the full cube, L,
- removed\_length, side length of the trirectangular tetrahedron removed from the cube's vertices, t.

They must fulfill

$$t \leq L/2$$
.

#### Form factor, volume, horizontal section

F: use the generic form factor of a polyhedron with inversion symmetry [4],

$$V = L^3 - 6Lt^2 + \frac{16}{3}t^3.$$

$$S = L^2$$
.

#### Examples

#### History

Introduced in BornAgain–1.17 (Python only). Motivated by Croset 2017 [7].

- Box (Sec. 2.2) if t = 0,
- TruncatedCube (Sec. 2.19) if only the vertices are facetted.

## 2.4 Cone (circular)

#### Real-space geometry

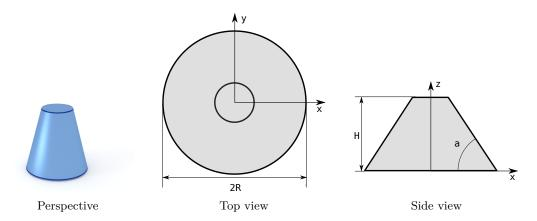


Figure 2.5: A truncated cone with circular base.

#### Syntax and parameters

#### FormFactorCone(double radius, double height, double alpha)

with the parameters

- radius, R,
- height, H,
- alpha, angle between the side and the base,  $\alpha$ .

They must fulfill

$$H \leq R \tan \alpha$$
.

#### Form factor, volume, horizontal section

Notation:

$$R_H \coloneqq R - \frac{H}{\tan \alpha}, \quad q_{\parallel} \coloneqq \sqrt{q_x^2 + q_y^2}, \quad \tilde{q}_z \coloneqq q_z \tan \alpha.$$

Results:

$$F = 2\pi \tan \alpha e^{i\tilde{q}_z R} \int_{R_H}^R d\rho \, \rho^2 \frac{J_1(q_{\parallel}\rho)}{q_{\parallel}\rho} e^{-i\tilde{q}_z\rho},$$

$$V = \frac{\pi}{3} \tan \alpha \left(R^3 - R_H^3\right),$$

$$S = \pi R^2.$$

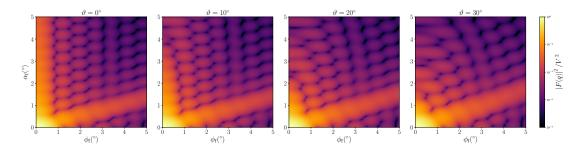


Figure 2.6: Normalized intensity  $|F|^2/V^2$ , computed with R=4 nm, H=11 nm, and  $\alpha=75^{\circ}$ , for four different tilt angles  $\vartheta$  (rotation around the y axis).

#### History and Derivation

Agrees with Cone form factor of IsGISAXS [1, Eq. 2.28] [2, Eq. 225], except for a substitution  $z \to \rho$  in our expression for F. Justification for complex q in the same way as for the Cylinder form factor in Sec. 2.7.

#### See also

• Cylinder (Sec. 2.7) if  $\alpha = 0$ .

## 2.5 Cone6 (hexagonal)

#### Real-space geometry

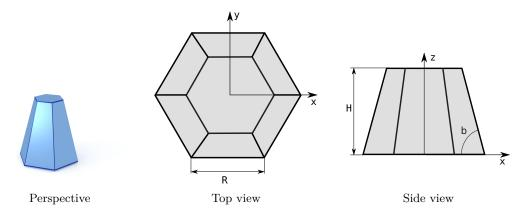


Figure 2.7: A truncated pyramid, based on a regular hexagon

#### Syntax and parameters

FormFactorCone6(double base\_edge, double height, double alpha)

with the parameters

- base\_edge, edge of the regular hexagonal base, R,
- height, H,
- alpha, dihedral angle between the base and a side face,  $\alpha$ .

Note that the orthographic projection does not show  $\alpha$ , but the angle  $\beta$  between the base and a side edge. They are related through  $\sqrt{3}\tan\alpha=2\tan\beta$ . The following is written more conveniently in terms of  $\beta$ . The parameters must fulfill

$$H \leq (\tan \beta)R$$
.

#### Form factor, volume, horizontal section

F: computed using the generic polyhedron form factor [4],

$$V = \tan \beta \left( R^3 - \left( R - \frac{H}{\tan \beta} \right)^3 \right),$$
$$3\sqrt{3}R^2$$

$$S = \frac{3\sqrt{3}R^2}{2}.$$

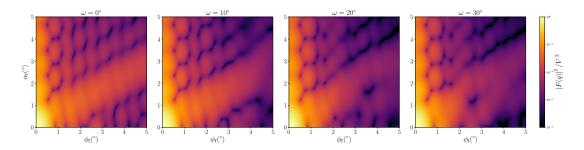


Figure 2.8: Normalized intensity  $|F|^2/V^2$ , computed with R=6 nm, H=5 nm, and  $\alpha=60^\circ$ , for four different angles  $\omega$  of rotation around the z axis.

#### History

Our parametrization deviates from the form factor *Cone6* of IsGISAXS[1, Eq. 2.32] [2, Eq. 222].

Up to BornAgain-1.5 computed by numeric integration, as in IsGISAXS. Since BornAgain-1.6 higher speed and better accuracy are achieved by using the generic polyhedron form factor [4], with series expansions near singularities.

#### See also

• Prism6 (Sec. 2.16) if  $\alpha = 0$ .

#### 2.6 Cuboctahedron

#### Real-space geometry

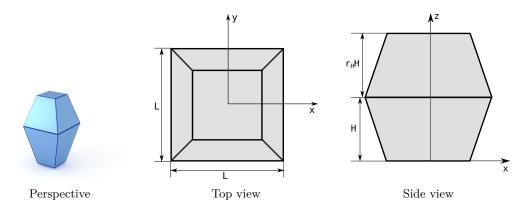


Figure 2.9: A compound of two truncated pyramids with a common square base and opposite orientations.

#### Syntax and parameters

FormFactorCuboctahedron(double length, double height, double
 height\_ratio, double alpha)

with the parameters

- length of the shared square base, L,
- height of the bottom pyramid, H,
- height\_ratio between the top and the bottom pyramid,  $r_H$ ,
- alpha, angle between the base and a side face,  $\alpha$ .

They must fulfill

$$H \le \frac{\tan \alpha}{2} L$$
 and  $r_h H \le \frac{\tan \alpha}{2} L$ .

#### Form factor, volume, horizontal section

F: computed using the generic polyhedron form factor [4],

$$V = \frac{1}{6}\tan(\alpha)L^{3}\left[2 - \left(1 - \frac{2H}{L\tan(\alpha)}\right)^{3} - \left(1 - \frac{2r_{H}H}{L\tan(\alpha)}\right)^{3}\right],$$
  
$$S = L^{2}.$$

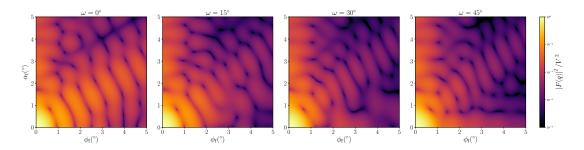


Figure 2.10: Normalized intensity  $|F|^2/V^2$ , computed with L=8 nm, H=5 nm,  $r_H=0.5$ , and  $\alpha=60^{\circ}$ , for four different angles  $\omega$  of rotation around the z axis.

#### History

Agrees with Cuboctahedron form factor of IsGISAXS [1, Eq. 2.34] [2, Eq. 218], except for different parametrization  $L=2R_{\tt IsGISAXS}$ . Since BornAgain-1.6 implemented using the generic polyhedron form factor [4].

- Box (Sec. 2.2) if  $\alpha = 0$ ,
- Pyramid (Sec. 2.17) if  $r_H \to \infty$ .

## 2.7 Cylinder

#### Real-space geometry

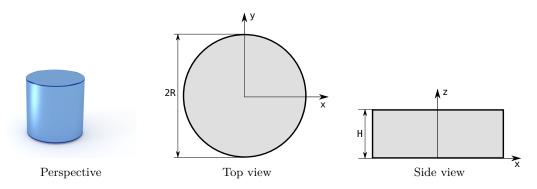


Figure 2.11: An upright circular cylinder.

#### Syntax and parameters

#### FormFactorCylinder(double radius, double height)

with the parameters

- radius of the circular base, R,
- height, H.

#### Form factor, volume, horizontal section

Notation:

$$q_{\parallel} \coloneqq \sqrt{q_x^2 + q_y^2}.$$

Note that this does not involve the sesquilinear product  $|q_x|^2 = q_x^* q_x$  but the plain product  $q_x q_x$  of complex numbers (and analogous for  $q_y$ ).

Results:

$$F = 2\pi R^2 H \operatorname{sinc}\left(q_z \frac{H}{2}\right) \exp\left(iq_z \frac{H}{2}\right) \frac{J_1(q_{\parallel}R)}{q_{\parallel}R},$$

$$V = \pi R^2 H.$$

$$S = \pi R^2$$
.

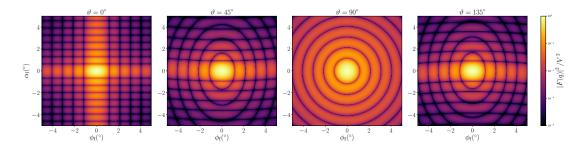


Figure 2.12: Normalized intensity  $|F|^2/V^2$ , computed with R=3 nm and H=8.8 nm, for four different tilt angles  $\vartheta$  (rotation around the y axis).

#### History and Derivation

For real wavevectors, this form factor is well known; it goes back to Lord Rayleigh. In IsGISAXS, it has been implemented as form factor *Cylinder* [1, Eq. 2.27] [2, Eq. 223], allowing for complex wavevectors.

Since it is not obvious that the standard formula also holds for complex  $\mathbf{q}$ , let us provide a derivation. We only consider the integral over the polar angle,

$$I(\mathbf{q}) := \int_0^{2\pi} \mathrm{d}\varphi \, \exp\left(iq_x r \sin\varphi + iq_y r \cos\varphi\right). \tag{2.1}$$

With the abbreviations  $a := r(q_x + iq_y)/2$  and  $b := r(q_x - iq_y)/2$ ,

$$I(\mathbf{q}) = \int_0^{2\pi} d\varphi \, \exp\left(ae^{i\varphi} - be^{-i\varphi}\right). \tag{2.2}$$

Expansion of the exponential, combined with a binomial expansion of its argument, yields

$$I(\mathbf{q}) = \int_0^{2\pi} d\varphi \sum_{n=0}^{\infty} \sum_{k=0}^n (-)^k \frac{a^{n-k}b^k}{(n-k)!k!} e^{i(n-2k)\varphi}.$$
 (2.3)

The integral over  $\varphi$  vanishes except for n=2k. Hence

$$I(\mathbf{q}) = 2\pi \sum_{k=0}^{\infty} (-)^k \frac{\sqrt{ab}^{2k}}{k!k!} = 2\pi J_0 \left( rq_{\parallel} \right). \tag{2.4}$$

To compute the ensueing radial integral  $\int dr r J_0(rq_{\parallel})$ , use  $tJ_0(t) = d[tJ_1(t)]/dt$  [3, Formula 9.1.30a].

- Cone (Sec. 2.4) or FullSpheroid (Sec. 2.12) if radius varies with z,
- EllipsoidalCylinder (Sec. 2.10) if cross section is an ellipse.

#### 2.8 Dodecahedron

#### Real-space geometry



Figure 2.13: A regular dodecahedron.

#### Syntax and parameters

#### FormFactorDodecahedron(double edge)

with the parameter

• edge, length of one edge, a.

#### Form factor, volume, horizontal section

F: computed using the generic form factor of a polyhedron with inversion symmetry [4],

$$V = \frac{1}{4}(15 + 7\sqrt{5})a^3 \approx 7.663 \, a^3,$$

#### Examples

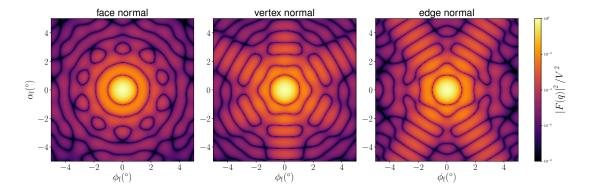


Figure 2.14: Normalized intensity  $|F|^2/V^2$ , computed with a=3.2 nm, for three orientations of high symmetry: x axis perpendicular to a polygonal face; vertex on the x axis; edge in the xy plane and perpendicular to the x axis.

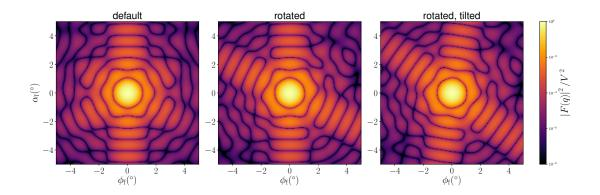


Figure 2.15: Normalized intensity  $|F|^2/V^2$ , computed with a=3.2 nm, for three orientations of decreasing symmetry: base pentagon in xy plane and pointing in x direction; rotated by  $13^{\circ}$  around the z axis; ditto, and tilted by  $9^{\circ}$  around the x axis.

#### History

New in BornAgain-1.6, based on the generic form factor of the polyhedron [4].

#### 2.9 Dot

#### Real-space geometry

A point with no spatial extension, hence with a constant form factor. This is unphysical, but can be used e. g. to study structure factors without overlayed form factor oscillations. To get dimensions right, this form factor nonetheless takes an argument that specifies the radius of a FullSphere (Sec. 2.11) with same forward scattering power.

#### Syntax and parameters

#### FormFactorDot(double radius)

with parameter

• radius,  $R_{\text{scat}}$ , radius of sphere with same F(0).

#### Form factor, volume, horizontal section

$$F = \frac{4\pi}{3} R_{\rm scat}^3,$$

$$V = 0$$
,

$$S=0.$$

#### History

Up to BornAgain 1.16, we simply had F = 1. The parameter  $R_{\text{scat}}$  was introduced in release 1.17 to get dimensions right and to ensure correct intensity scales.

- FullSphere (Sec. 2.11),
- GaussianCoil (??).

## 2.10 EllipsoidalCylinder

#### Real-space geometry

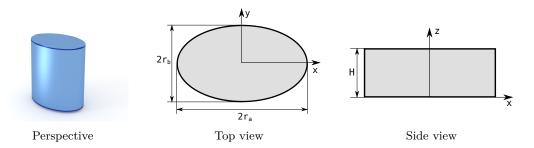


Figure 2.16: A upright cylinder whose cross section is an ellipse.

#### Syntax and parameters

with the parameters

- radius\_a, in x direction,  $R_a$ ,
- radius\_b, in y direction,  $R_b$ ,
- height, H.

#### Form factor, volume, horizontal section

Notation:

$$\gamma \coloneqq \sqrt{(q_x R_a)^2 + (q_y R_b)^2}$$

Results:

$$F = 2\pi R_a R_b H \exp\left(i\frac{q_z H}{2}\right) \operatorname{sinc}\left(\frac{q_z H}{2}\right) \frac{J_1(\gamma)}{\gamma},$$

$$V = \pi R_a R_b H,$$

$$S = R_a R_b$$
.

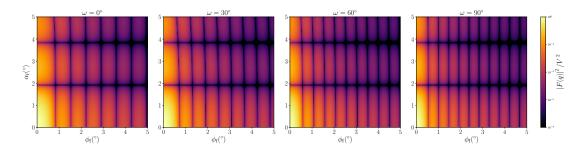


Figure 2.17: Normalized intensity  $|F|^2/V^2$ , computed with  $R_a=6.3$  nm,  $R_b=4.2$  nm and H=3 nm, for four different angles  $\omega$  of rotation around the z axis.

#### History

Agrees with the IsGISAXS form factor *Ellipsoid* [1, Eq. 2.41, wrongly labeled in Fig. 2.4] or *Ellipsoidal Cylinder* [2, Eq. 224].

#### See also

• Cylinder (Sec. 2.7) if  $R_a = R_b$ .

## 2.11 FullSphere

#### Real-space geometry

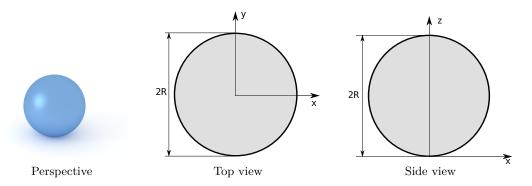


Figure 2.18: A full sphere.

#### Syntax and parameters

#### FormFactorFullSphere(double radius)

with the parameter

• radius, R.

#### Form factor, volume, horizontal section

Notation:

$$q \coloneqq \sqrt{q_x^2 + q_y^2 + q_z^2}.$$

Note that this does not involve the sesquilinear product  $|q_x|^2 = q_x^* q_x$  but the plain product  $q_x q_x$  of complex numbers (and analogous for  $q_y$ ,  $q_z$ ).

$$F = \frac{4\pi}{q^3} \exp(iq_z R) \left[ \sin(qR) - qR\cos(qR) \right],$$

$$V = \frac{4\pi}{3}R^3,$$

$$S = \pi R^2.$$

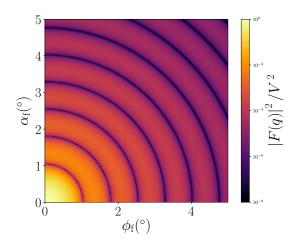


Figure 2.19: Normalized intensity  $|F|^2/V^2$ , computed with R=3.9 nm.

#### History and Derivation

For real wavevectors, this form factor is well known; it goes back at least to Lord Rayleigh. In IsGISAXS, it has been implemented as form factor *Full sphere* [1, Eq. 2.36] [2, Eq. 226], allowing for complex wavevectors. Since it is not obvious that Rayleigh's formula also holds for complex **q**, let us outline a derivation (if you know a more elegant one, we would like to hear).

If the origin is at the center of the sphere, then the form factor is

$$I(\mathbf{q}, R) = \int_0^R dr \, r^2 \int_0^{\pi} d\theta \, \sin\theta \int_0^{2\pi} d\varphi \, e^{i\mathbf{q}\mathbf{r}}$$
 (2.5)

with  $\mathbf{qr} = q_x r \sin \theta \cos \varphi + q_y r \sin \theta \sin \varphi + q_z r \cos \theta$ . For the integration over  $\varphi$ , see Sec. 2.7 on the form factor of a cylinder:

$$I(\mathbf{q}, R) = 2\pi \int_0^R dr \, r^2 \int_0^\pi d\theta \, \sin\theta \exp\left(iq_z \cos\theta\right) J_0\left(q_{\parallel} r \sin\theta\right) \tag{2.6}$$

with  $q_{\parallel} = \sqrt{q_x^2 + q_y^2}$ . By symmetry, the imaginary part is zero, so that the exponential reduces to a cosine:

$$I(\mathbf{q}, R) = 2\pi \int_0^R dr \, r^2 \int_0^\pi d\theta \, \sin\theta \cos(q_z \cos\theta) \, J_0\left(q_{\parallel} r \sin\theta\right). \tag{2.7}$$

Expand the outer cosine and the Bessel function:

$$I(\mathbf{q}, R) = 2\pi \int_0^R dr \, r^2 \int_0^{\pi} d\theta \, \sin\theta \sum_{j=0}^{\infty} (-)^j \frac{(q_z r \cos\theta)^{2j}}{(2j)!} \sum_{k=0}^{\infty} (-)^k \frac{(q_{\parallel} r \sin\theta)^{2k}}{4^k k!^2}. \tag{2.8}$$

Sort by powers of r, and integrate:

$$I(\mathbf{q},R) = 2\pi \sum_{n=0}^{\infty} (-)^n \frac{R^{2n+3}}{2n+3} \sum_{k=0}^n \frac{q_z^{2n-2k}}{(2n-2k)!} \frac{q_{\parallel}^{2k}}{4^k k!^2} \zeta(k,n)$$
 (2.9)

with

$$\zeta(k,n) := \int_0^\pi d\theta \sin\theta(\cos\theta)^{2n-2k} (\sin\theta)^{2k}. \tag{2.10}$$

This integral [8, no. 2.512.4] yields

$$\zeta(k,n) = \frac{2^{2k+1}(2n-2k)!n!k!}{(2n+1)!(n-k)!}.$$
(2.11)

Hence

$$I(\mathbf{q},R) = 4\pi \sum_{n=0}^{\infty} (-)^n \frac{R^{2n+3}}{(2n+3)(2n+1)!} \sum_{k=0}^n \frac{n!}{(n-k)!k!} q_z^{2n-2k} q_{\parallel}^{2k}.$$
 (2.12)

The inner sum happens to be the binomial expansion of  $q^{2n} = (q_z^2 + q_{\parallel}^2)^n$ . Therefore (2.12) coincides with the series expansion of

$$I(\mathbf{q}, R) = 4\pi q^{-3} \left( \sin(qR) - qR\cos(qR) \right), \tag{2.13}$$

which is what we wanted to prove.

- Dot (Sec. 2.9) for  $R \to 0$  (but keeping V finite),
- Cylinder (Sec. 2.7),
- FullSpheroid (Sec. 2.12),
- TruncatedSphere (Sec. 2.20).

## 2.12 FullSpheroid

#### Real-space geometry

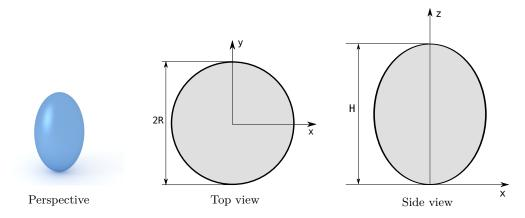


Figure 2.20: A full spheroid, generated by rotating an ellipse around the vertical axis.

#### Syntax and parameters

#### FormFactorFullSpheroid(double radius, double height)

with the parameters

- radius, R,
- height, H.

#### Form factor, volume, horizontal section

Notation:

$$h := H/2, \quad s := \sqrt{(Rq_x)^2 + (Rq_y)^2 + (hq_z)^2}.$$

Results:

$$F = 4\pi \exp(iq_z h)R^2 h \frac{\sin(s) - s\cos(s)}{s^3},$$

$$V = \frac{4\pi}{3}R^2h,$$

$$S = \pi R^2.$$

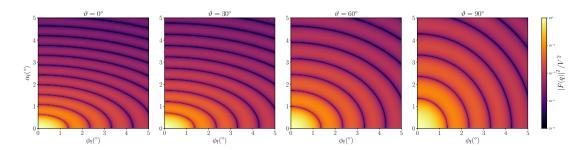


Figure 2.21: Normalized intensity  $|F|^2/V^2$ , computed with R=3.5 nm and H=9.8 nm, for four different tilt angles  $\vartheta$  (rotation around the y axis).

#### History and Derivation

Replicates the Full spheroid of Isgisaxs [1, Eq. 2.37] [2, Eq. 227], except for wrong factors of 2 in their volume formula and form factor implementation. Up to BornAgain 1.16, our form factor computation followed Isgisaxs in using numeric integration in the z coordinate.

Thanks to Matt Thompson (Australian National University) who pointed out that the form factor of any spheroid can be reduced to that of the regular sphere (Sec. 2.11) by rescaling  $\mathbf{rq} = (M\mathbf{r})(M^{-1}\mathbf{q})$ . In the present case (with revolution axis along z), the transformation matrix is just M = diag(1/R, 1/R, 1/h). The resulting simple expression for the form factor goes back at least to Guinier [9, p. 193].

- FullSphere (Sec. 2.11) if H = 2R,
- TruncatedSpheroid (Sec. 2.21) if cut horizontally.

## 2.13 HemiEllipsoid

#### Real-space geometry

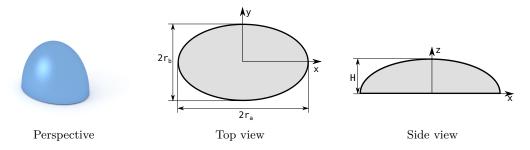


Figure 2.22: An horizontally oriented ellipsoid, truncated at the central plane.

#### Syntax and parameters

FormFactorHemiEllipsoid(double radius\_a, double radius\_b, double
 height)

with the parameters

- radius\_a, in x direction,  $R_a$ ,
- radius\_b, in y direction,  $R_b$ ,
- height, equal to radius in z direction, H

#### Form factor, volume, horizontal section

Notation:

$$r_{a,z} := R_a \sqrt{1 - \left(\frac{z}{H}\right)^2}, \quad r_{b,z} := R_b \sqrt{1 - \left(\frac{z}{H}\right)^2}, \quad \gamma_z = \sqrt{(q_x r_{a,z})^2 + (q_y r_{b,z})^2}.$$

Results:

$$F = 2\pi \int_0^H \mathrm{d}z \, r_{a,z} r_{b,z} \frac{J_1(\gamma_z)}{\gamma_z} \exp(iq_z z),$$

$$V = \frac{2}{3}\pi R_a R_b H,$$

$$S = \pi R_a R_b$$
.

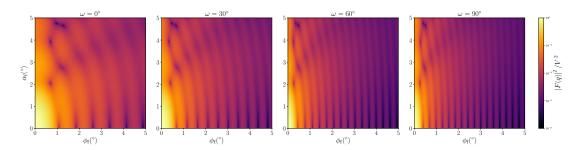


Figure 2.23: Normalized intensity  $|F|^2/V^2$ , computed with  $R_a=10$  nm,  $R_b=3.8$  nm and H=3.2 nm, for four different angles  $\omega$  of rotation around the z axis.

#### History

Agrees with the IsGISAXS form factor Anisotropic hemi-ellipsoid [1, Eq. 2.42, with wrong sign in the z-dependent phase factor] or Hemi-spheroid [2, Eq. 229].

- TruncatedSpheroid (Sec. 2.21) if  $R_a = R_b$ ,
- TruncatedSphere (Sec. 2.20) if  $R_a=R_b=H$ .

#### 2.14 Icosahedron

#### Real-space geometry



Figure 2.24: A regular icosahedron.

#### Syntax and parameters

#### FormFactorIcosahedron(double edge)

with the parameter

• edge, length of one edge, a.

#### Form factor, volume, horizontal section

F: computed using the generic form factor of a polyhedron with inversion symmetry [4],

$$V = \frac{5}{12}(3 + \sqrt{5})a^3 \approx 2.182 \, a^3$$

#### Examples

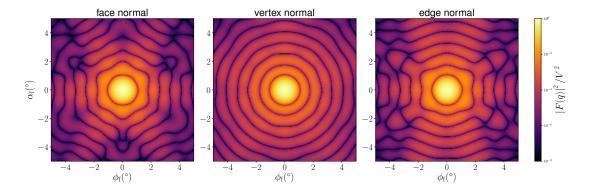


Figure 2.25: Normalized intensity  $|F|^2/V^2$ , computed with a=4.8 nm, for three orientations of high symmetry: x axis perpendicular to a polygonal face; vertex on the x axis; edge in the xy plane and perpendicular to the x axis.

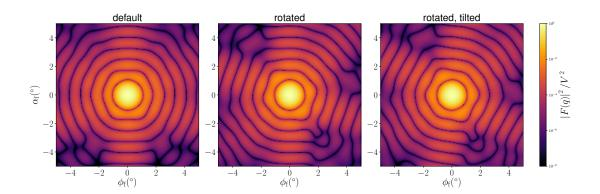


Figure 2.26: Normalized intensity  $|F|^2/V^2$ , computed with a=4.8 nm, for three orientations of decreasing symmetry: base pentagon in xy plane and pointing in x direction; rotated by  $13^{\circ}$  around the z axis; ditto, and tilted by  $9^{\circ}$  around the x axis.

#### History

New in BornAgain-1.6, based on the generic form factor of the polyhedron [4].

# 2.15 Prism3 (triangular)

#### Real-space geometry

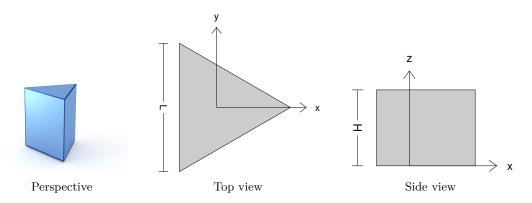


Figure 2.27: A prism based on an equilateral triangle.

#### Syntax and parameters

# FormFactorPrism3(double length, double height)

with the parameters

- length of one base edge, L,
- height, H.

# Form factor, volume, horizontal section

$$F = H \operatorname{sinc}\left(q_z \frac{H}{2}\right) \exp\left(-iq_z \frac{H}{2}\right) F_{\parallel}(\mathbf{q}_{\parallel})$$

with the form factor  $F_{\parallel}$  of the base triangle computed using the generic form factor of a planar polygon [4],

$$V = \frac{\sqrt{3}}{4}HL^2,$$

$$S = \frac{\sqrt{3}}{4}L^2.$$

#### Examples

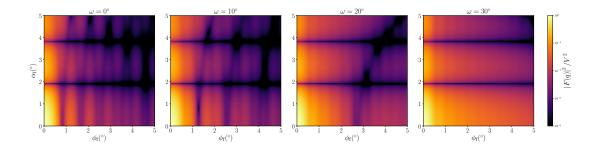


Figure 2.28: Normalized intensity  $|F|^2/V^2$ , computed with L=13.8 nm and H=3 nm, for four different angles  $\omega$  of rotation around the z axis.

#### History

Has been validated against the Prism3 form factor of IsGISAXS [1, Eq. 2.29] [2, Eq. 219]. Note the different parameterization  $L=2R_{\rm IsGISAXS}$ . In FitGISAXS just called Prism [6]. In BornAgain-1.6, redefined to let the x axis point along a symmetry axis (rotated by  $30^{\circ}$  with respect to the previous version).

Reimplemented in BornAgain-1.6 using the generic form factor of a polygonal prism [4], to achieve numerical stability near the removable singularity at  $q \to 0$ .

#### See also

• Tetrahedron (Sec. 2.18) (trigonal pyramid) if sides are not vertical.

# 2.16 Prism6 (hexagonal)

### Real-space geometry

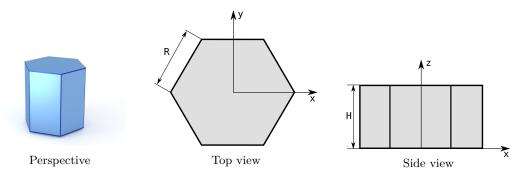


Figure 2.29: A prism based on a regular hexagon.

#### Syntax and parameters

#### FormFactorPrism6(double radius, double height)

with the parameters

- radius of the hexagonal base, R,
- height, H.

#### Form factor, volume, horizontal section

$$F = H \operatorname{sinc}\left(q_z \frac{H}{2}\right) \exp\left(-iq_z \frac{H}{2}\right) F_{\parallel}(\mathbf{q}_{\parallel})$$

with the form factor  $F_{\parallel}$  of the base hexagon computed using the generic form factor of a planar polygon with two-fold symmetry  $(S_2)$  [4],

$$V = \frac{3\sqrt{3}}{2}HR^2,$$

$$S = \frac{3\sqrt{3}R^2}{2}.$$

# Examples

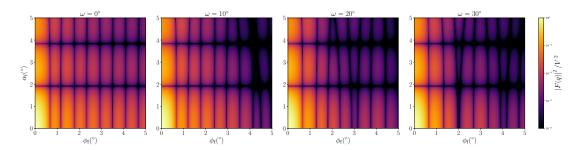


Figure 2.30: Normalized intensity  $|F|^2/V^2$ , computed with R=5.7 nm and H=3 nm, for four different angles  $\omega$  of rotation around the z axis.

#### History

Has been validated against the Prism6 form factor of IsGISAXS [1, Eq. 2.31] [2, Eq. 221], which has different parametrization and lacks a factor H in  $F(\mathbf{q})$ .

Reimplemented in BornAgain-1.5 using the generic form factor of a polygonal prism with symmetry  $S_2$  [4], to achieve numerical stability near the removable singularity at  $q \to 0$ .

#### See also

• Cone6 (Sec. 2.5) (frustum with hexagonal base) if sides are not vertical.

# 2.17 Pyramid (square-based)

#### Real-space geometry

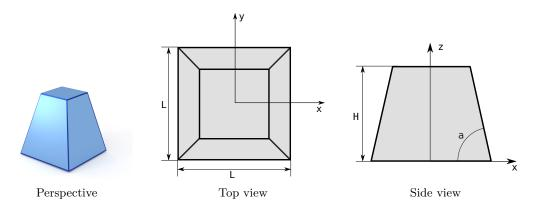


Figure 2.31: A truncated pyramid with a square base.

# Syntax and parameters

FormFactorPyramid(double length, double height, double alpha)

with the parameters

- length of one edge of the square base, L,
- height, H,
- alpha, angle between the base and a side face,  $\alpha$ ,

They must fulfill

$$H \leq \frac{\tan \alpha}{2} L.$$

# Form factor, volume, horizontal section

F: computed using the generic polyhedron form factor [4],

$$V = \frac{1}{6}L^3 \tan \alpha \left[ 1 - \left( 1 - \frac{2H}{L \tan \alpha} \right)^3 \right],,$$

$$S = L^2$$
.

# Examples

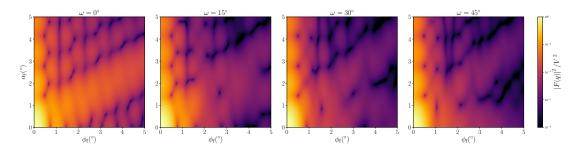


Figure 2.32: Normalized intensity  $|F|^2/V^2$ , computed with L=10 nm, H=4.2 nm and  $\alpha=60^\circ$ , for four different angles  $\omega$  of rotation around the z axis.

#### History

Corresponds to *Pyramid* form factor of IsGISAXS [1, Eq. 2.31] [2, Eq. 221], except for different parametrization  $L=2R_{\tt IsGISXAXS}$  and a corrected sign.

Reimplemented in BornAgain-1.6 using the generic form factor of a polygonal prism [4], to achieve numerical stability near the removable singularity at  $q \to 0$ .

# See also

- AnisoPyramid (Sec. 2.1) if base is rectangular,
- Box (Sec. 2.2) if  $\alpha = 0$ .

# 2.18 Tetrahedron

#### Real-space geometry

Incorrectly named so, since it actually has five, not four surfaces. It's a frustum with trigonal base.

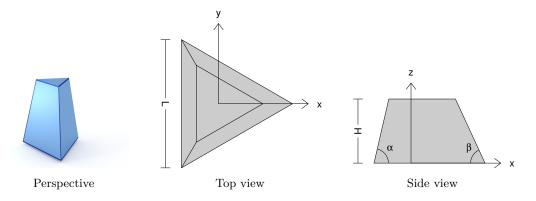


Figure 2.33: A truncated pyramid, based on an equilateral triangle.

#### Syntax and parameters

### FormFactorTetrahedron(double length, double height, double alpha)

with the parameters

- length of one edge of the equilateral triangular base, L,
- height, H,
- alpha, dihedral angle between the base and a side face,  $\alpha$ .

They must fulfill

$$H \le \frac{\tan \alpha}{2\sqrt{3}}L.$$

The orthographic projection also shows the angle  $\beta$  between the base and a side edge. It is related to the dihedral angle through  $\tan \alpha = 2 \tan \beta$ .

#### Form factor, volume, horizontal section

F: computed using the generic polyhedron form factor [4],

$$V = \frac{\tan(\alpha)L^3}{24} \left[ 1 - \left( 1 - \frac{2\sqrt{3}H}{L\tan(\alpha)} \right)^3 \right],$$
 
$$S = \frac{\sqrt{3}}{4}L^2.$$

#### Examples

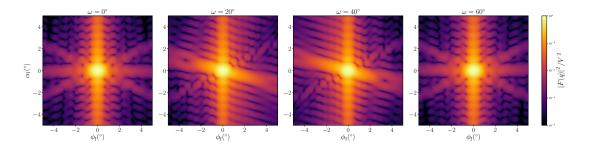


Figure 2.34: Normalized intensity  $|F|^2/V^2$ , computed with L=12 nm, H=8 nm, and  $\alpha=75^\circ$ , for four different angles  $\omega$  of rotation around the z axis. The low symmetry requires other angular ranges than used in most other figures.

#### History

Previous implementations as Tetrahedron in IsGISAXS [1, Eq. 2.30] [2, Eq. 220], and as Truncated tetrahedron in FitGISAXS [6]. In BornAgain-1.6, redefined to let the x axis lie in a mirror plane (rotated by  $30^{\circ}$  with respect to the previous version).

Up to BornAgain-1.5, we computed the form factor by numeric integration, as in IsGISAXS. Since BornAgain-1.6 higher speed and accuracy are achieved by using the generic polyhedron form factor [4], with series expansions near singularities.

#### See also

• Prism3 (Sec. 2.15) if  $\alpha = 0$ .

# 2.19 TruncatedCube

#### Real-space geometry

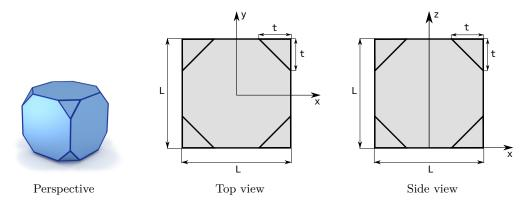


Figure 2.35: A cube whose eight vertices have been removed. The truncated part of each vertex is a trirectangular tetrahedron.

#### Syntax and parameters

# FormFactorTruncatedCube(double length, double removed\_length)

with the parameters

- length of the full cube, L,
- removed\_length, side length of the trirectangular tetrahedron removed from the cube's vertices, t.

They must fulfill

$$t \leq L/2$$
.

# Form factor, volume, horizontal section

F: computed using the generic form factor of a polyhedron with inversion symmetry [4],

$$V = L^3 - \frac{4}{3}t^3,$$

$$S = L^2$$
.

# Examples

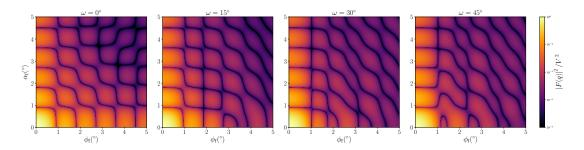


Figure 2.36: Normalized intensity  $|F|^2/V^2$ , computed with L=25 nm, W=10 nm, H=8 nm, and d=5 nm, for four different angles  $\omega$  of rotation around the z axis.

# History

Until BornAgain-1.17 named TruncatedCube. Reimplemented in BornAgain-1.6 using the generic form factor of a polygonal prism [4]. Motivated by [10].

#### See also

- Box (Sec. 2.2) if t = 0,
- CantellatedCube (Sec. 2.3) if edges are also facetted.

# 2.20 TruncatedSphere

A spherical segment, obtained from a spherical ball by two parallel cuts.

# Real-space geometry

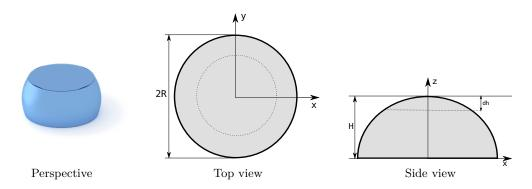


Figure 2.37: A truncated sphere.

#### Syntax and parameters

FormFactorTruncatedSphere(double radius, double height, double dh)

with the parameters

- radius, R,
- height, H,
- top removal, dh.

They must fulfill

$$0 < H \le 2R,$$

dh < H.

#### Special cases

A *spherical cap* is obtained from a spherical ball by a single cut. This is covered by the following special parameterization of TruncatedSphere:

- Single cut at the bottom: dh = 0.
- Single cut at the top: H = 2R.

### Form factor, volume, horizontal section

Notation:

$$q_{\parallel} \coloneqq \sqrt{q_x^2 + q_y^2}, \quad R_z \coloneqq \sqrt{R^2 - z^2}.$$

Results:

$$F = 2\pi \exp[iq_z(H - R)] \int_{R-H}^{R-dh} dz \, R_z^2 \frac{J_1(q_{\parallel}R_z)}{q_{\parallel}R_z} \exp(iq_z z) dz,$$

$$V = \frac{\pi}{3} \left[ 3R \left( H^2 - dh^2 \right) + dh^3 - H^3 \right],$$

$$S = \begin{cases} \pi \left( 2RH - H^2 \right), & H < R \\ \pi R^2, & H \ge R, \ dh < R \\ \pi \left( 2Rdh - dh^2 \right), & H \ge R, \ dh \ge R \end{cases}$$

# Example

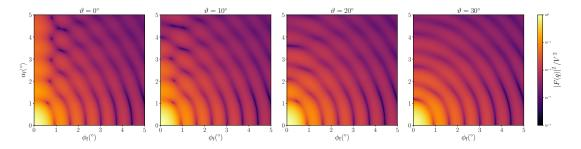


Figure 2.38: Normalized intensity  $|F|^2/V^2$ , computed with R=4.2 nm and H=6.1 nm, for four different tilt angles  $\vartheta$  (rotation around the y axis).

#### **History and Derivation**

Agrees with the IsGISAXS form factor Sphere [1, Eq. 2.33] or Truncated sphere [2, Eq. 228]. Justification for complex q in the same way as for the Cylinder form factor in Sec. 2.7.

#### See also

- FullSphere (Sec. 2.11) if dh = 0 and H = 2R,
- TruncatedSpheroid (Sec. 2.21) if vertically stretched or squeezed.

# 2.21 TruncatedSpheroid

#### Real-space geometry

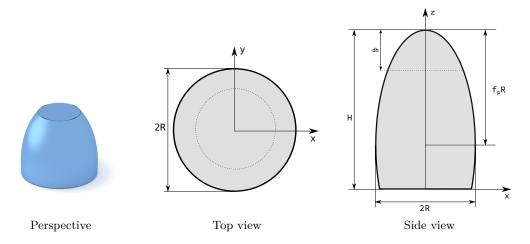


Figure 2.39: A vertically oriented, horizontally truncated spheroid.

### Syntax and parameters

FormFactorTruncatedSpheroid(double radius, double height, double
 height\_flattening, double dh)

with the parameters

- radius, R,
- $\bullet \ \ \mathtt{height}, \, H,$
- height\_flattening,  $f_p$ ,
- top removal, dh.

They must fulfill

$$0 < \frac{H}{R} \le 2f_p.$$

dh < H.

#### Form factor, volume, horizontal section

Notation:

$$q_{\parallel} \coloneqq \sqrt{q_x^2 + q_y^2}, \quad R_z \coloneqq \sqrt{R^2 - z^2/f_p^2}.$$

Results:

$$F = 2\pi \exp[iq_z(H - f_p R)] \int_{f_p R - H}^{f_p R - dh} dz \, R_z^2 \frac{J_1(q_{\parallel} R_z)}{q_{\parallel} R_z} \exp(iq_z z)$$

$$V = \frac{\pi}{3f_p^2} \left[ 3Rf_p \left( H^2 - dh^2 \right) + dh^3 - H^3 \right],$$

$$S = \begin{cases} \pi \left( 2Rf_p H - H^2 \right) / f_p^2, & H < Rf_p \\ \pi R^2, & H \ge Rf_p, \ dh < Rf_p \\ \pi \left( 2Rf_p dh - dh^2 \right) / f_p^2, & H \ge Rf_p, \ dh \ge Rf_p \end{cases}.$$

#### Example

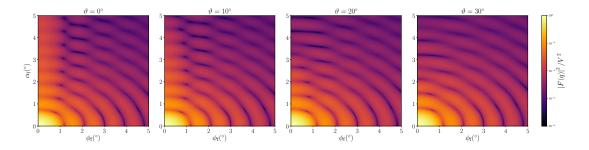


Figure 2.40: Normalized intensity  $|F|^2/V^2$ , computed with R=3.3 nm, H=9.8 nm, and  $f_p=1.8$ , for four different tilt angles  $\vartheta$  (rotation around the y axis).

#### History and Derivation

Agrees with the IsGISAXS form factor Sphere [1, Eq. 2.33] or TruncatedSpheroid [2, Eq. 228]. Justification for complex q in the same way as for the Cylinder form factor in Sec. 2.7.

#### See also

- FullSpheroid (Sec. 2.12) if dh = 0 and  $H = 2f_p R$ ,
- TruncatedSphere (Sec. 2.20) if  $f_p = 1$ .

# 3 Ripples

Elongated particles, or ripples, are typically used to model lamellar cuts or man-made gratings.

As everywhere else in BornAgain only single scattering in the DWBA is simulated. This can be insufficient for periodic gratings that cause noticeable higher-order diffraction. To account for such dynamic scattering effects, it may be advisable to compute Bloch waves [11] or use finite elements to solve the exact wave equation [12]. For the foreseeable future, this is not in the scope of BornAgain.

We choose ripples to be elongated in x direction. Different profiles in the yz plane can be chosen: box, sinusoidal [Ripple1 (Sec. 3.2)], saw-tooth [Ripple2 (Sec. 3.3)].

For each of them, different profiles can also be chosen in the xz plane, each of them characterized by a single parameter length, L. Their transverse form factor, along the elongation axis x, is

$$f_{\parallel}(q_x) = \begin{cases} L \operatorname{sinc}(q_x L/2) & \text{box,} \\ L \exp(-(q_x L)^2/8) & \text{Gauss,} \\ L/(1+(q_x L)^2) & \text{Lorentz.} \end{cases}$$
 (3.1)

Constant factors have been chosen so that the forward scattering is the same in all three cases,  $f_{\parallel}(0) = L$ . The form factor is the Fourier transform of a correlation function. The box form factor with its characteristic sinc function is the Fourier transform of a rectangle function. A typical application could be a sample with tiny lateral extension that is fully illuminated by a coherent incoming plane wave. In most other situations, the correlation function is smooth rather than rectangular. The length parameter then stands for a correlation length. It is dominated either by a finite extension of the ripple, or by the coherence length of the scattering setup. The Gauss form factor is the Fourier transform of a Gaussian correlation function; the Lorentz form factor is the Fourier transform of an exponential in |x|.

#### History

The Box variant of *Ripple1* and *Ripple2* replicates two form factors from FitGISAXS [6].

Full documentation and API support for all ripple form factors appeared in BornAgain-1.17. Before that release, the Lorentz factor  $f_{\parallel}$  had an extra factor of 2.5 in the form factor.

# 3.1 Bar (elongated box)

#### Real-space geometry

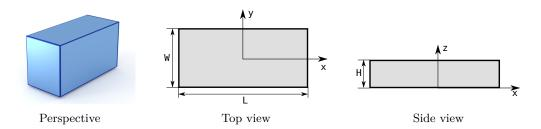


Figure 3.1: A bar.

### Syntax and parameters

```
FormFactorBox(
double length, double width, double height)
FormFactorBarGauss(
double length, double width, double height)
FormFactorBarLorentz(
double length, double width, double height)
```

with the parameters

- length of the base, L,
- width of the base, W,
- height, H.

# Form factor, volume, horizontal section

$$F = f_{\parallel}(q_x)WH \exp\left(iq_z\frac{H}{2}\right)\operatorname{sinc}\left(q_y\frac{W}{2}\right)\operatorname{sinc}\left(q_z\frac{H}{2}\right)$$

with  $f_{\parallel}$  as defined in (3.1),

$$V = LWH$$
,

$$S = LW$$
.

# 3.2 Ripple1 (sinusoidal)

#### Real-space geometry

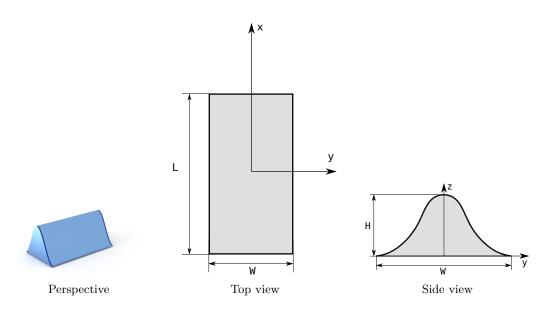


Figure 3.2: A ripple with a sinusoidal profile.

# Syntax and parameters

```
FormFactorRipple1Box(
double length, double width, double height)
FormFactorRipple1Gauss(
double length, double width, double height)
FormFactorRipple1Lorentz(
double length, double width, double height)
```

with the parameters

- length, L,
- width, W,
- height, H.

The ripple is modelled as a surface

$$Z(y) = \frac{H}{2} \left[ 1 + \cos \frac{2\pi y}{W} \right].$$

#### Form factor

Using the inverse profile

$$Y(z) = \frac{W}{2\pi} \arccos\left(\frac{2z}{H} - 1\right),$$

the form factor is computed by numeric integration:

$$F = f_{\parallel}(q_x) \int_0^H \mathrm{d}z \, \mathrm{e}^{iq_z z} \, 2Y(z) \operatorname{sinc} \left( q_y Y(z) \right)$$

with  $f_{\parallel}$  defined in (3.1). The integration is substantially accelerated by the substitution  $u = \arccos(2z/H - 1)$ .

# Volume, horizontal section

$$V = \frac{LWH}{2},$$
 
$$S = LW.$$

# Examples

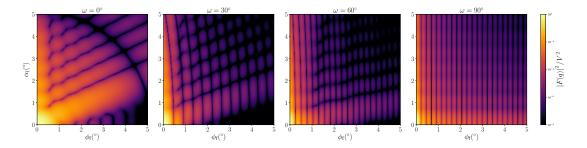


Figure 3.3: Normalized intensity  $|F|^2/V^2$ , computed with L=25 nm, W=10 nm and H=8 nm, for four different angles  $\omega$  of rotation around the z axis.

### History

Agrees with the Ripple1 form factor of FitGISAXS [6].

# 3.3 Ripple2 (saw-tooth)

# Real-space geometry

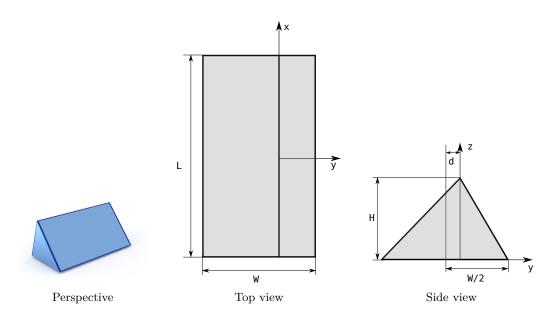


Figure 3.4: A ripple with an asymmetric saw-tooth profile.

#### Syntax and parameters

```
FormFactorRipple2Box(
double length, double width, double height, asymmetry)
FormFactorRipple2Gauss(
double length, double width, double height, asymmetry)
FormFactorRipple2Lorentz(
double length, double width, double height, asymmetry)
```

with the parameters

- length, L,
- width, W,
- height, H.
- asymmetry, d.

They must fulfill

 $|d| \leq W/2$ .

# Form factor, volume, horizontal section

$$F = f_{\parallel}(q_x) i \mathrm{e}^{-iq_y d} \left[ \mathrm{e}^{i\alpha_-/2} \operatorname{sinc} \left( \frac{\alpha_+}{2} \right) - \mathrm{e}^{i\alpha_+/2} \operatorname{sinc} \left( \frac{\alpha_-}{2} \right) \right],$$
 with  $f_{\parallel}$  defined in (3.1).

$$\alpha_{+} = Hq_z + \frac{q_yW}{2} + q_yd, \quad \alpha_{-} = Hq_z - \frac{q_yW}{2} + q_yd,$$

$$V = \frac{LWH}{2},$$

$$S = LW$$
.

#### $\mathcal{D} = \mathcal{L}_{II}$

#### Examples

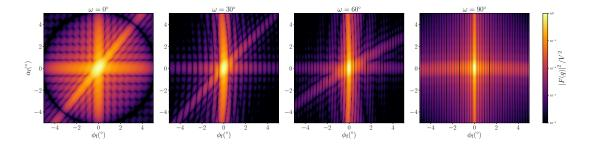


Figure 3.5: Normalized intensity  $|F|^2/V^2$ , computed with L=25 nm, W=10 nm, H=8 nm, and d=5 nm, for four different angles  $\omega$  of rotation around the z axis. The low symmetry requires other angular ranges than used in most other figures.

### History

Agrees with the Ripple2 form factor of FitGISAXS [6].

# **Bibliography**

- [1] R. Lazzari, IsGISAXS. Version 2.6. http://www.insp.jussieu.fr/oxydes/IsGISAXS/isgisaxs.htm (2006). 5, 11, 13, 16, 18, 20, 22, 27, 29, 32, 34, 38, 40, 42, 44, 48, 50
- [2] G. Renaud, R. Lazzari and F. Leroy, Surf. Sci. Rep. 64, 255 (2009).5, 11, 13, 16, 18, 20, 22, 27, 29, 32, 34, 38, 40, 42, 44, 48, 50
- [3] M. Abramowitz and I. Stegun, *Handbook of Mathematical Functions*, National Bureau of Standards (1964). 5, 22
- [4] J. Wuttke, Form factor (Fourier shape transform) of polygon and polyhedron. [ArXiv:1703.00255]https://arxiv.org/abs/1703.00255 (2017). 5, 10, 14, 17, 18, 19, 20, 23, 24, 35, 36, 37, 38, 39, 40, 41, 42, 43, 44, 45, 46
- [5] G. Pospelov, W. Van Herck, J. Burle, J. M. Carmona Loaiza, C. Durniak, J. M. Fisher, M. Ganeva, D. Yurov and J. Wuttke, J. Appl. Cryst. 53, 262 (2020).
- [6] D. Babonneau, FitGISAXS. Version 130531. http://www.pprime.fr/sites/default/files/pictures/d1/FINANO/FitGISAXS\_130531.zip (2013). 11, 38, 44, 51, 54, 56
- [7] B. Croset, J. Appl. Cryst. **50**, 1245 (2017). **14**
- [8] I. S. Gradshteyn, I. M. Ryzhik, A. Jeffrey and D. Zwillinger, *Table of Integrals, Series, and Products*, Academic Press: Amsterdam (72007). 30
- [9] A. Guinier, Ann. Phys. (Paris) 11, 161 (1939). 32
- [10] R. W. Hendricks, J. Schelten and W. Schmatz, Philos. Mag. 30, 819 (1974). 46
- [11] R. Ashkar, P. Stonaha, A. L. Washington, V. R. Shah, M. R. Fitzsimmons, B. Maranville, C. F. Majkrzak, W. T. Lee, W. L. Schaich and R. Pynn, J. Appl. Cryst. 43, 455 (2010). 51
- [12] V. Soltwisch, A. Fernández Herrero, M. Pflüger, A. Haase, J. Probst, C. Laubis, M. Krumrey and F. Scholze, J. Appl. Cryst. 50, 1524 (2017). 51

# Index

Absorption, 5	FormFactorCylinder, 21
Anisotropic pyramid, 10	FormFactorDodecahedron, 23
1 10 /	FormFactorDot, 25
Ball, see Sphere	FormFactorEllipsoidalCylinder, 26
Bessel function, 5	FormFactorFullSphere, 28
Box, 12, 52	FormFactorFullSpheroid, 31
	FormFactorHemiEllipsoid, 33
Cantellation	FormFactorIcosahedron, 35
cube, 14	FormFactorPrism3, 37
Cap, 47	FormFactorPrism6, 39
Citation, 4	FormFactorPyramid, 41
Coherence length, 51	FormFactorRipple1Box, 53
Cone, see Frustum	FormFactorRipple1Gauss, 53
Coordinates, 5	FormFactorRipple1Lorentz, 53
Correlation length, 51	FormFactorRipple2Box, 55
CreateRotateX, 9	FormFactorRipple2Gauss, 55
Cube, 12	FormFactorRipple2Lorentz, 55
cantellated, 14	FormFactorTetrahedron, 43
truncated, 45	FormFactorTruncatedCube, 45
Cuboctahedron, 19	FormFactorTruncatedSphere, 47
Cuboid, see Box	FormFactorTruncatedSpheroid, 49
Cylinder, 21	Frustum
ellipsoidal, 26	circular base, 15
•	hexagonal base, 17
Distorted-wave Born approximation, 4	reactangular base, 10
Dodecahedron, 23	square base, 41
Dot, 25	triangular base, 43
	Full sphere, 28
Ellipsoid	Full spheroid, 31
truncated, 33	Turi Spriciola, or
Ellipsoidal cylinder, 26	Gaussian
Expansion, see Cantellation	transverse form factor, 51
FormFactorAnisoPyramid, $10$	Hemi ellipsoid, 33
FormFactorBarGauss, $52$	,
FormFactorBarLorentz, $52$	Icosahedron, 35
FormFactorBox, $12$ , $52$	
${\tt FormFactorCantellatedCube}, 14$	$J_1$ (Bessel function), 5
FormFactorCone, 15	
FormFactorCone6, 17	Large particles
FormFactorCuboctahedron, $19$	numeric difficulty, 6

Lorentzian	Refractive index, 6
transverse form factor, $51$	Ripple, 51–56
	saw-tooth, 55
Mirror planes, 6	sinusoidal, 53
Monte-Carlo integration	Rotation of particles, 9
for large particle form factor, $6$	
Numeric difficulty	Saw-tooth ripple, 55
form factor oscillation, 6	Scattering vector, 5
	Segment
Octahedron	spherical, 47
cantellated, 14	Shape transform, 5
Orientation of particles, 9	sinc (sinus cardinalis), 5
Oscillation	Singularity
from large particle form factor, 6	in form factor computation, 5
	Sinusoidal ripple, 53
Particle	Sphere, 28
elongated, see Ripple	cap, 47
hard, 8–50	segment, 47
rapid form factor oscillation, 6	Spheroid, 31
Platonic solid	truncated, 49
cube, 12	Surface, 5
dodecahedron, 23	Symmetry, 6
icosahedron, 35	V .
octahedron, 19	Tetrahedron, 43
tetrahedron, 43	Tilt, see Rotation
Plotting, 6	Transform3D, 9
Polyhedron	Transverse form factor, 51
generic algorithm, 5	Truncation, see also Facetting
Prism	cone, see Frustum
hexagonal, 39	cube, $45$
reactangular, see Box	ellipsoid, 33
triangular, 37	pyramid, see Frustum
Pyramid	sphere, 47
hexagonal, 17	sphered, 49
rectangular, $10, 43$	Spirefold, 40
square, 41	Volume, 5, 6
a (conttoring vector) 5	volume, 5, 0
q (scattering vector), 5	a (curface normal goordinate) 5
Quadrature, 5	z (surface normal coordinate), 5